



OMNITAPPS INTRODUCTION

Everyone can make unique interactive experiences with Composer.

Omnitapps4 offers you a unique way to create interactive multi-touch experiences to present your products or services. With this user-friendly software, you don't need to have any programming skills. Various applications and a large range of configurable options allows you to create your own interactive experience with the look and feel you desire. Show your own content such as photos, videos and brochures within a multi-touch environment or put your products in the spotlight through one of the games.





FEATURES OMNITAPPS 4

- One price for 24 different apps
- Unlimited use of apps
- Lead Generator: Media can be requested via a CC email option (requests can be divided)
- Shutdown function: set shutdown separately for each day of the week
- Show weather, time and ticker tape widgets (exclusively in the screensaver)
- Swipe content to a second display
- Multi-touch and single-touch operational
- Included with one year support (help desk) and updates

- Resolution independent (full HD, 4K, video walls, etc.)
- Compatible with any Windows hardware
- It supports 64 bits and can address a bigger memory block
- Full Windows 10 support and improved touch support
- Supports over 15 languages (user-end)
- Player available for running Composer configurations
- Online license management (cloud-based)

FREE TRIAL VERSION DOWNLOAD AVAILABLE

www.omnitapps.com

OMNITAPPS4 COMPOSER

























24 APPLICATIONS










MEDIAVIEWER

Get the attention of your audience with engaging presentations made with MediaViewer. With the thumbnail menu in the bottom of the screen you can easily select the files you desire to show. Using this multi-user app will enable you to rotate and scale images, videos and pdf documents with an ease of a touch. Enable your audience to interact with your content, on the same or a secondary screen.







MEDIATIMELINE

With MediaTimeLine you can create an interactive horizontal timeline to present your media. Let visitors swipe through a menu with your own topics. Show your media catgorized as milestones, dates, products and services in a timeline.







BROCHUREREQUEST

You don't need paper leaflets anymore. Visitors interested in brochures can view these on a screen and request them directly. Let's users browse and select PDF files. Selected items can be requested via email, QR code, printed or copied to a USB drive. Collected form data is locally stored in an Excel file.







MEDIASWIPE

With MediaSwipe you can create a presentation in no time to present a selection of images and videos to your audience. Navigate to your desired image or video by using a special swipe functionality, which is located at the bottom of the screen. The automatic swipe function makes it easy to show all your content in a loop.





MEDIATILES

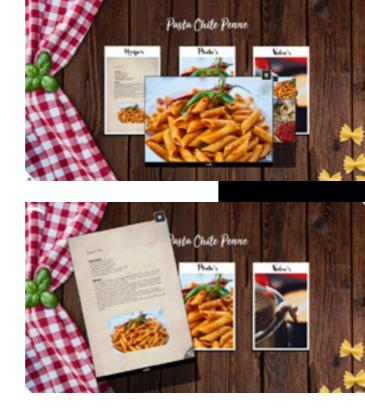


Impress your visitors with a simple, yet powerful presentation made with MediaTiles. It's easy to create a presentation to present content such as photos, videos and PDF files. By tapping on a tile you will unlock extra information, and with a special 3D effect it will become visible on the back of the tile. This app is ideal for showing your products on a video wall or if you want to introduce staff members.



SWIPEMEDIAMARKER


With SwipeMediaMarker you can create amazing interactive experiences and impressive presentations that are mind blowing. Add touchable markers to open other applications, configurations or other content - with each its specific media and background images. You can swipe between each marker background. Each marker page has its own set of markers and can contain photos, videos and PDF files shown in an auto-generated menu. Also jumps between pages can be attached to a marker.





FORMAPP

With Form you can create your own interactive forms to collect data from your customers and visitors. Configure your own text field, drop-down list, radio-buttons and check box. After submitting the form, a configurable message is displayed. The data that is collected will be stored on your local computer in an Excel file. And if you want to email the data to another person, you can create a contact in the form with the email request CC function.







EXTERNALAPPS

Execute your own applications on top of Omnitapps with ExternalApps. You can start your application directly from the Omnitapps main menu. While your application runs, Omnitapps will stay open in the background. If you close your application you will go back to the Omnitapps main menu. You can also make the composer close button visible on top of the external application.







SURVEY

With Survey you can easily create a survey for your customers. With one of the 8 different question templates you can create any kind of survey you like. All elements can be styled, background can be replaced and for each question you can add media. Data is stored locally and when configured is directly sent to the request server.

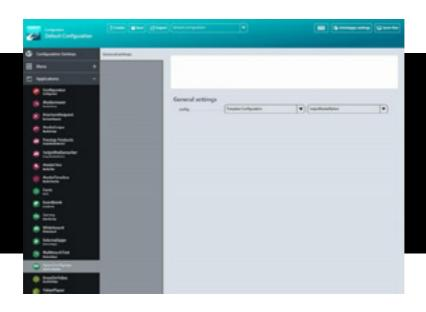


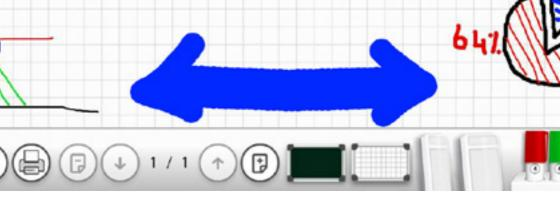




OPENCONFIGAPP

The OpenConfigApp allows you to open other configurations without closing the main configuration. Usually this app is used for interactive experiences with multiple languages. It's also possible to set a password, so only the people you want to give access can enter the configuration (which is opened by the OpenConfigApp).





WHITEBOARD

Whiteboard is an interactive whiteboard app. It's very user-friendly and has all the functionalities of a normal whiteboard with markers. With one touch you can choose the color and line thickness. It works easy as it should be.









VIDEOPLAYER

With VideoPlayer you can present your videos in a user-friendly interface and allow users to choose easily which video they want to start from an auto-generated thumbnail menu. The selected video will play in full screen mode.







DRAWONVIDEO

If you want to show videos and make recommendations and emphasize actions at the same time, then DrawOnVideo is the perfect app for you. With this easy to use presentation tool you can highlight and draw interesting points on a video and when it's complete you can save the video position.







PUZZLEGAME

Entertain your visitors with your own created puzzle! With PuzzleGame it's a piece of cake to create your own puzzle, just pick an image and size and the app will automatically generate a puzzle. The puzzle can be solved by dragging and rotating the puzzle pieces into place. Via a form you can collect data, which will be stored locally in a database.








MEMOGAME

With MemoGame you can create your own interactive memory game. This is a competitive multiplayer game for 1 or 2 players. All you need to do is match up images. With several options you can customize the cards, backgrounds, sounds and other elements of the game. Via a form you can collect data, stored locally in a database.







SHUFFLEGAME

Challenge your visitors with this fun multiplayer shuffle game. This game can be played with 1 or 2 players. It's easy to change the elements and customize the game by yourself. Via a form you can collect data, which will be stored locally in a database.





MATCHGAME

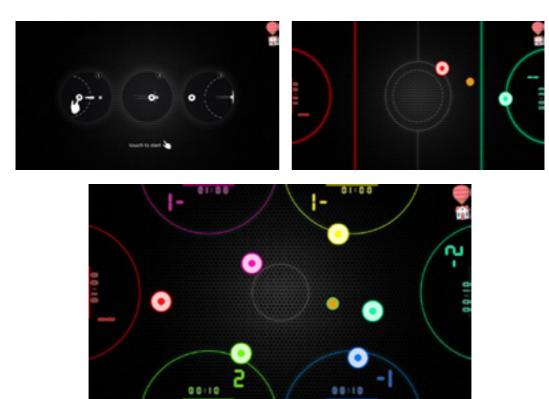
Put your own content in the spotlight with MatchGame. This competitive multiplayer game can be played with 1, 2 or 4 players. This game has been created so it's easy to fill with your own pictures. You can create your own categories and choose the content you want to show. To win the game you have to match the correct images to the correct category by dragging and dropping.

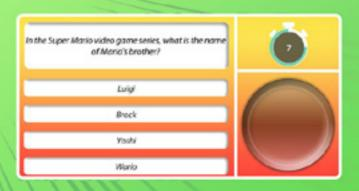




AIRHOCKEY


Challenge your visitors with Airhockey. This game can be played with 2-6 players who can compete against each other at the same time. With several options you can customize the airhockey game to your style using your own design.





BATTLEQUIZ

Get competitive with BattleQuiz. This fast-paced multiplayer game can be played with 2-4 players. Let visitors answer questions about your products and services or about specific topics. The questions will appear randomly in the BattleQuiz. At the end of the quiz you can see who has won and who lost. The last screen will present the best players with their high scores





QUIZGAME

With QuizGame you can create your interactive multiple choice quiz with your own media. This way you can test knowledge of visitors and let them learn something at the same time. Every question can have a photo or video that users need to scale and rotate with multi-touch gestures to find the correct answer. You can show an explanation screen after a question has been answered. Let visitors play the game and collect form data information, which is stored locally in a database.








SCRATCHPAD

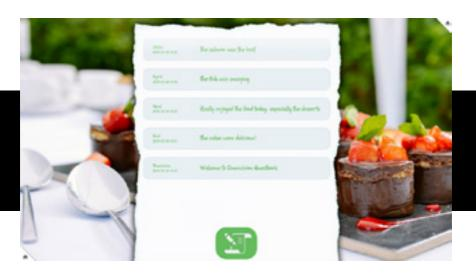
ScratchPad is an interactive whiteboard software. This application is very user-friendly and has all the functionalities of a normal whiteboard with markers. With one touch you can choose the color and line thickness.





GUESTBOOK

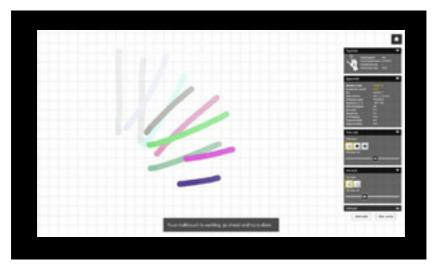
Offer visitors the option to leave a note or review in your guestbook. People can enter their message about their stay in your hotel or company. Nicely sorted by time and editable for the administrator. With the profanity filter (swear filter) you can add words that are not allowed and are offensive to others.



MULTI-TOUCH TEST

With Multi-TouchTest you can test the number of touch points and the movements on the touchscreen (in a divers color scheme). This application allows you to check the performance of your hardware in an attractive visualization.







Ekkersrijt 4611 5592 DR Son en Breugel info@omnitapps.nl www.omnitapps.com +31 (0)499 367 600